

The Lesson of Trafalgar:

Superior strategy, innovative tactics, and bold leadership can prevail even over larger numbers and greater resources.

Nationwide Issues Survey

October 2021

info@trf-grp.com thetrafalgargroup.org f The Trafalgar Group

@trafalgar_group

Partnered with:



Nationwide Survey





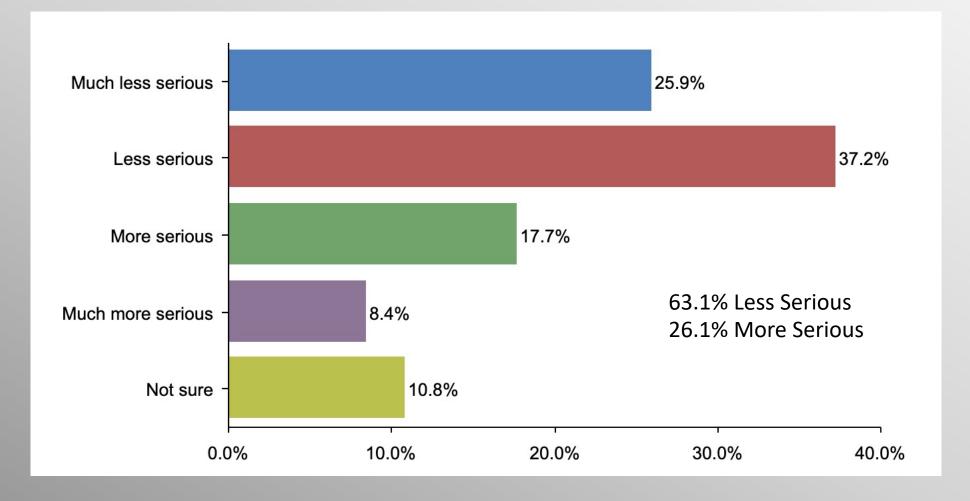
- Conducted 10/07/21 10/10/21
- 1083 Respondents
- Likely General Election Voters
- Response Rate: 1.44%
- Margin of Error: 2.98%
- Confidence: 95%
- Response Distribution: 50%
- Methodology: TheTrafalgarGroup.org/Polling-Methodology



Current Seriousness of COVID



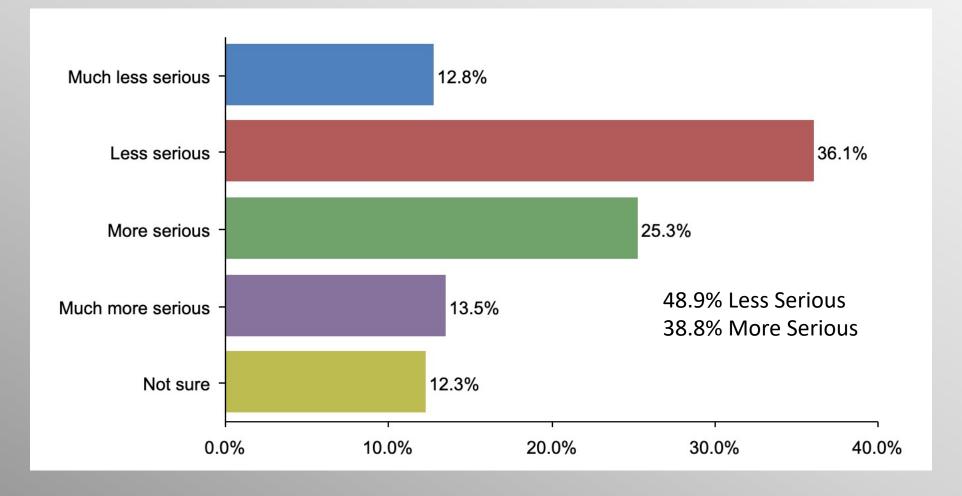
Do you believe the COVID-19 pandemic is currently getting more or less serious in America?



Current Seriousness of COVID (Democrats)



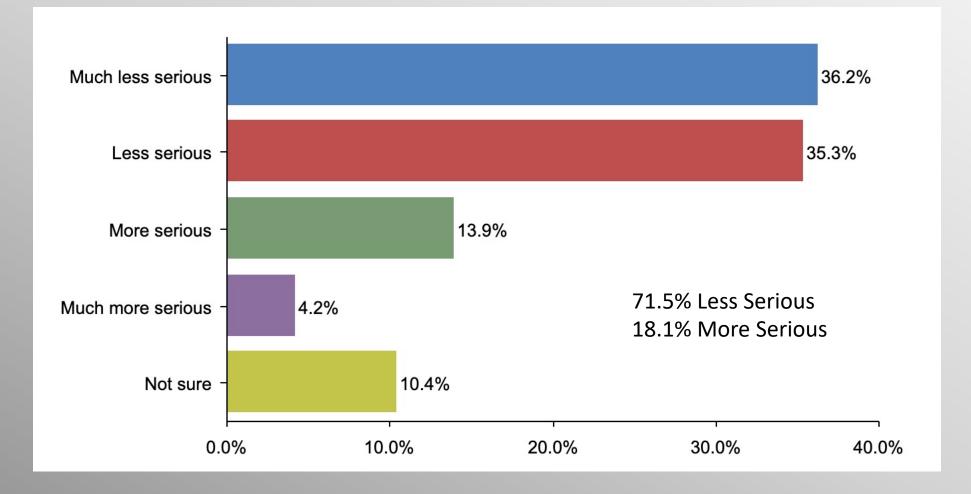
Do you believe the COVID-19 pandemic is currently getting more or less serious in America?



Current Seriousness of COVID (GOP)



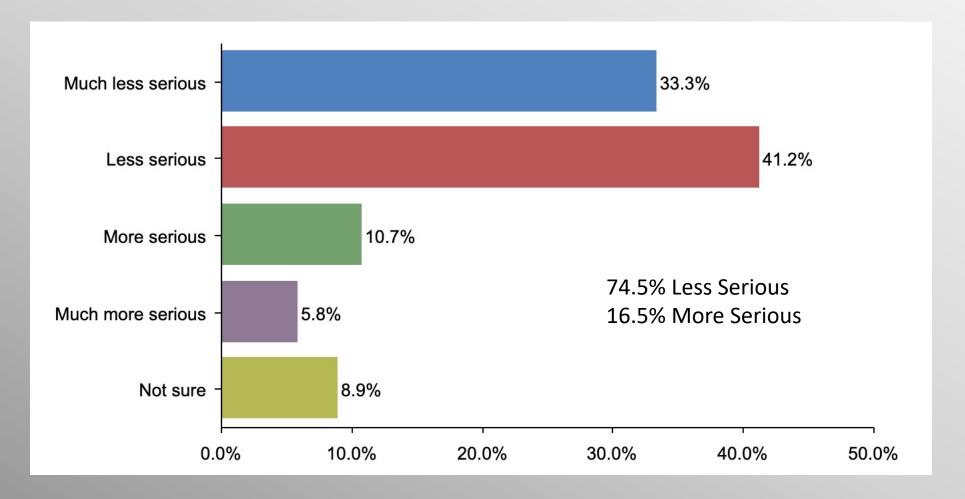
Do you believe the COVID-19 pandemic is currently getting more or less serious in America?



Current Seriousness of COVID (No Party/Other)



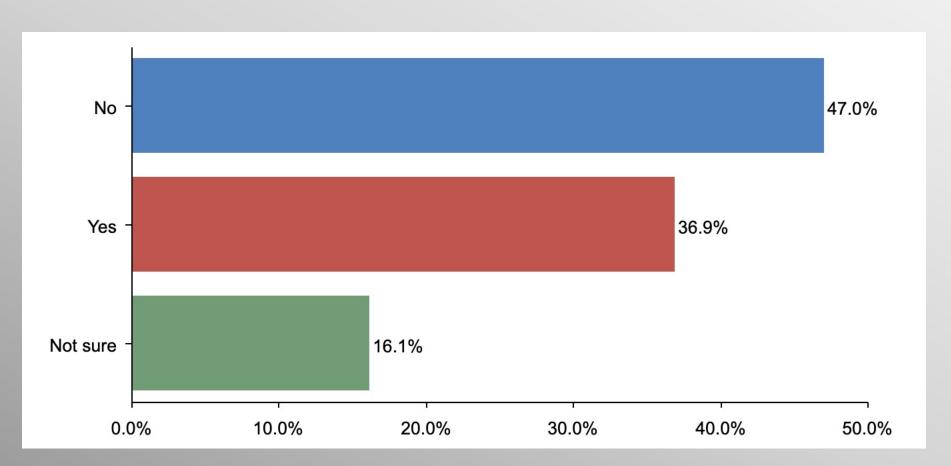
Do you believe the COVID-19 pandemic is currently getting more or less serious in America?



COVID Restrictions and Mandates



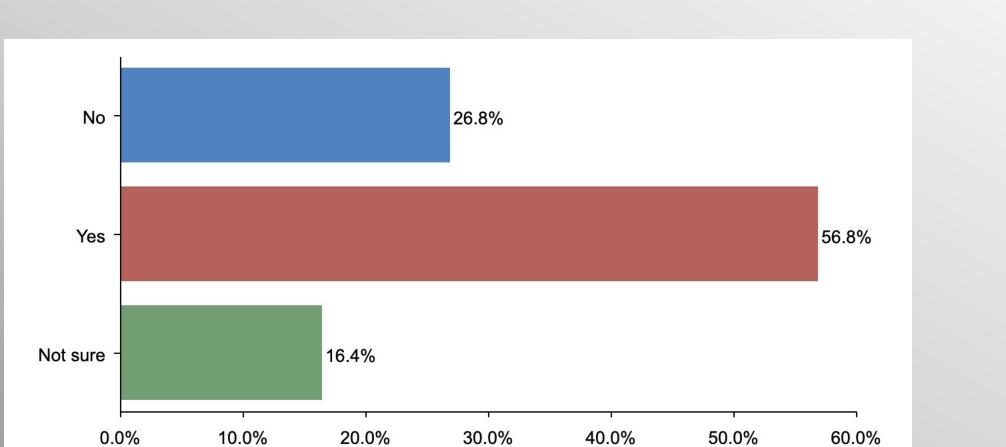
CONVENTION of STATES ACTION



COVID Restrictions and Mandates (Democrats)



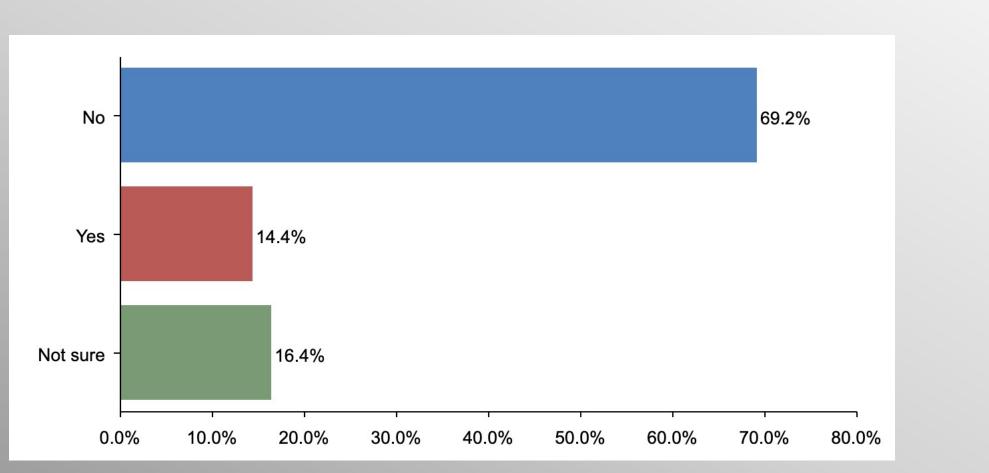
CONVENTION of STATES ACTION



COVID Restrictions and Mandates (GOP)



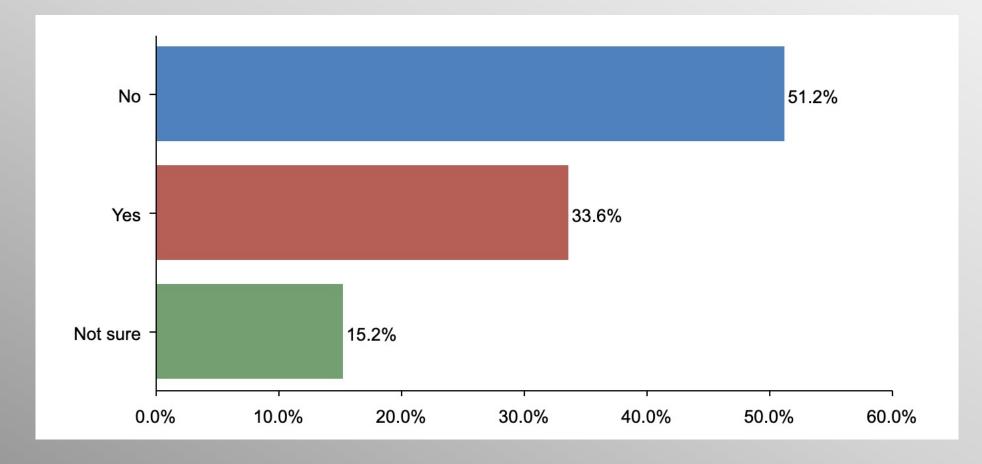
CONVENTION of STATES ACTION



COVID Restrictions and Mandates (No Party/Other)



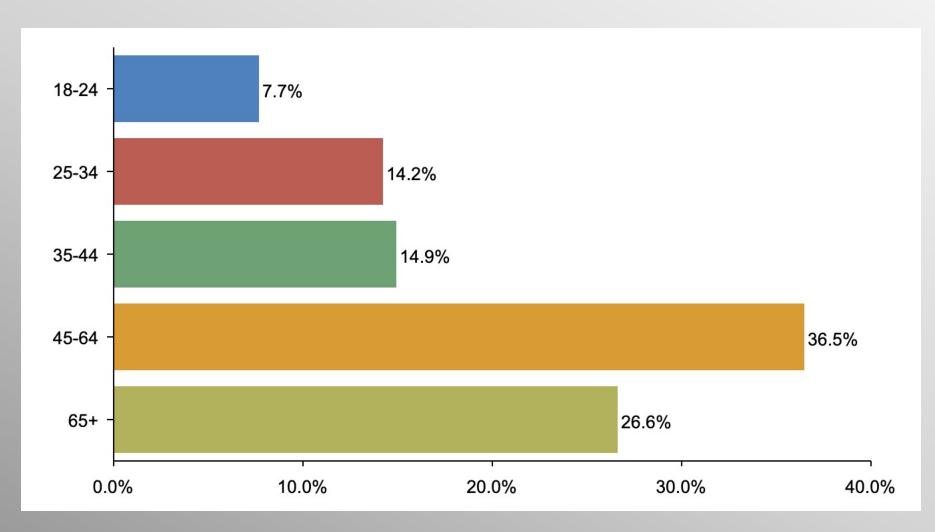
TRAFAI



Age Participation



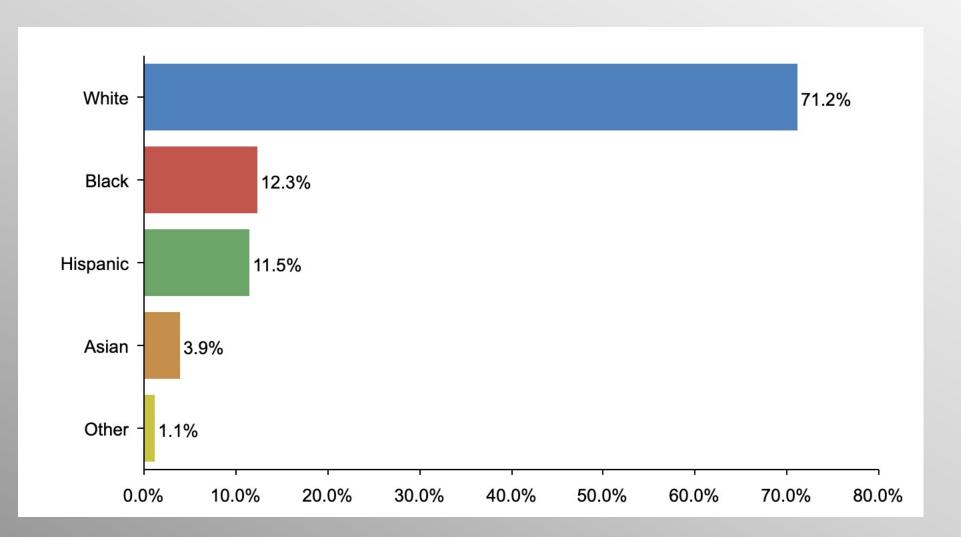




Ethnicity Participation



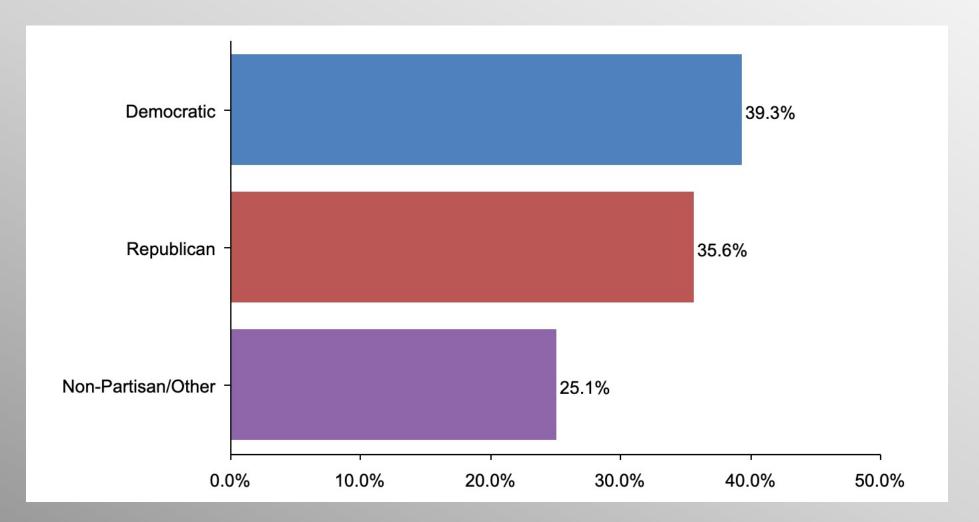




Party Participation



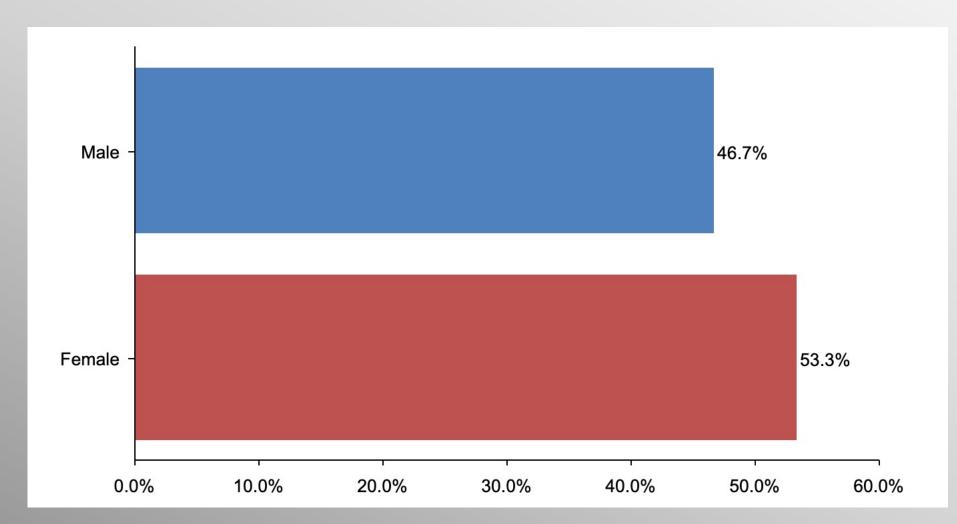




Gender Participation







COVID Party Crosstabs

Do you believe the COVID-19 pandemic is currently getting more or less serious in America?

	Party				
	Democratic	Non- Partisan/Othe r	Republican		
Much more serious Column %	13.5%	5.8%	4.2%		
More serious Column %	25.3%	10.7%	13.9%		
Less serious Column %	36.1%	41.2%	35.3%		
Much less serious Column %	12.8%	33.3%	36.2%		
Not sure Column %	12.3%	8.9%	10.4%		

COVID AgeGender Crosstabs

Do you believe the COVID-19 pandemic is currently getting more or less serious in America?

	Age Range				Gender		
	18-24	25-34	35-44	45-64	65+	Female	Male
Much more serious Column %	18.0%	7.5%	2.6%	6.6%	11.8%	8.9%	7.9%
More serious Column %	8.2%	16.9%	15.5%	16.1%	24.6%	21.4%	13.6%
Less serious Column %	53.4%	23.6%	31.0%	42.1%	36.8%	35.7%	38.7%
Much less serious Column %	18.1%	44.5%	35.0%	23.1%	15.9%	22.6%	29.6%
Not sure Column %	2.3%	7.5%	15.8%	12.0%	10.9%	11.3%	10.1%

COVID Ethnicity Crosstabs

Do you believe the COVID-19 pandemic is currently getting more or less serious in America?

	Ethnicity					
	Asian	Black	Hispanic	White	Other	
Much more serious Column %	16.7%	18.0%	3.3%	7.0%	15.5%	
More serious Column %	8.7%	21.7%	17.9%	17.8%	10.5%	
Less serious Column %	63.6%	38.1%	36.6%	35.0%	60.7%	
Much less serious Column %	8.0%	12.1%	39.7%	27.6%	8.4%	
Not sure Column %	3.0%	10.2%	2.5%	12.7%	4.9%	

	Party					
	Democratic	Non- Partisan/Othe r	Republican			
Yes Column %	56.8%	33.6%	14.4%			
No Column %	26.8%	51.2%	69.2%			
Not sure Column %	16.4%	15.2%	16.4%			

	Age Range				Gender		
	18-24	25-34	35-44	45-64	65+	Female	Male
Yes Column %	32.9%	29.9%	38.9%	39.2%	38.6%	43.6%	29.4%
No Column %	63.3%	54.1%	48.1%	45.3%	38.5%	39.5%	55.5%
Not sure Column %	3.8%	16.0%	13.0%	15.5%	22.9%	16.9%	15.1%

	Ethnicity					
	Asian	Black	Hispanic	White	Other	
Yes Column %	56.1%	45.9%	32.5%	35.2%	19.4%	
No Column %	35.4%	36.1%	53.8%	48.1%	64.2%	
Not sure Column %	8.5%	17.9%	13.7%	16.6%	16.5%	