

The Lesson of Trafalgar:

Superior strategy, innovative tactics, and bold leadership can prevail even over larger numbers and greater resources.

Nationwide Issues Survey

July 2021

info@trf-grp.com thetrafalgargroup.org f The Trafalgar Group

@trafalgar_group

Partnered with:



Nationwide Survey





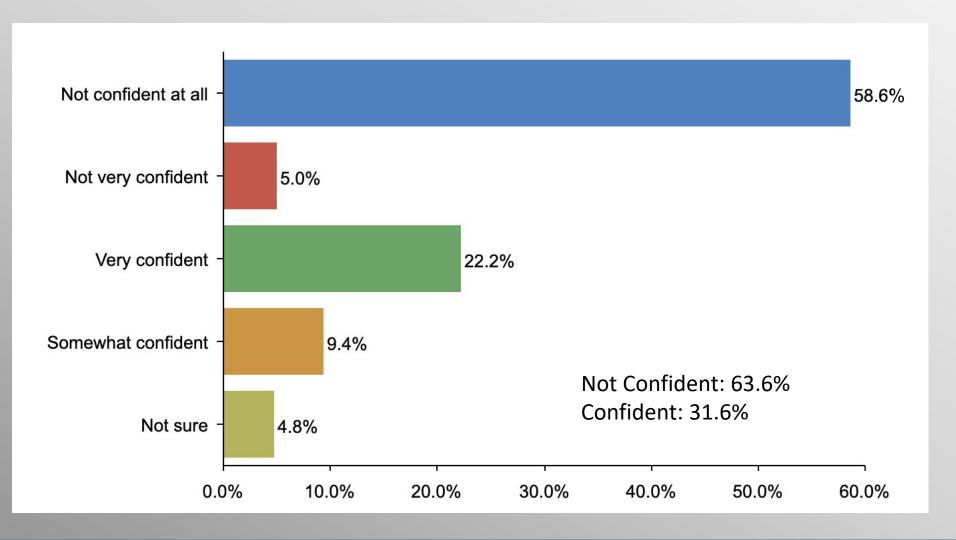
- Conducted 07/12/21 07/13/21
- 1161 Respondents
- Likely General Election Voters
- Response Rate: 1.54%
- Margin of Error: 2.88%
- Confidence: 95%
- Response Distribution: 50%
- Methodology: TheTrafalgarGroup.org/Polling-Methodology



Confidence in Kamala Harris



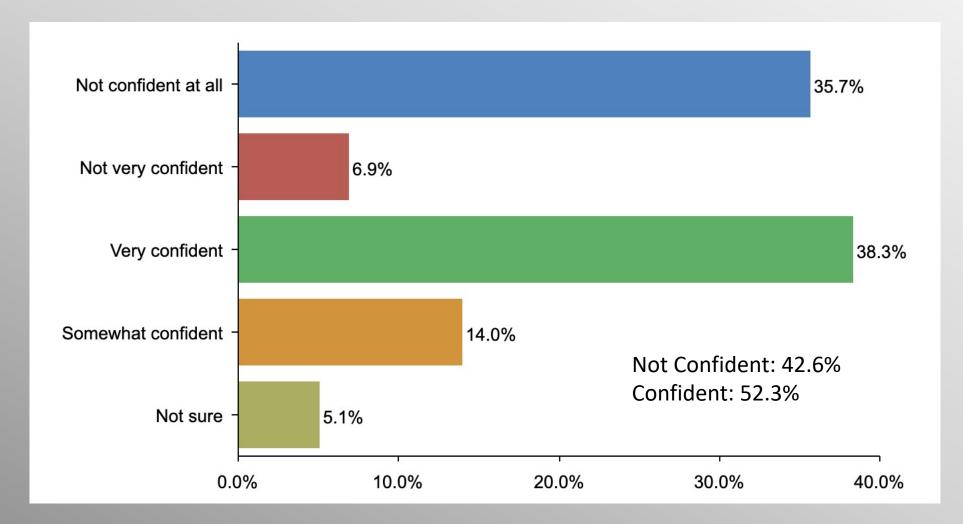
Based on her performance as Vice President, how confident are you that Kamala Harris is ready to be President? CONVENTION of STATES ACTION



Confidence in Kamala Harris (Democrats)



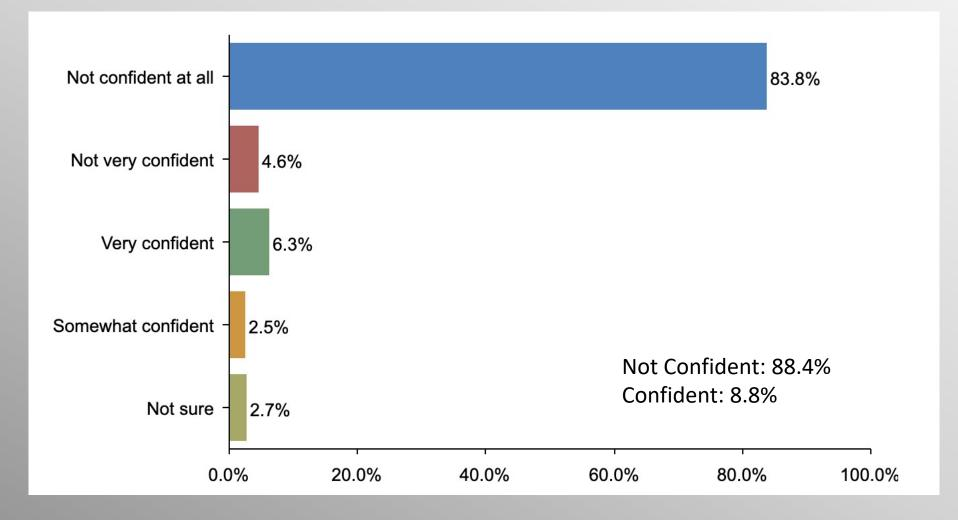
CONVENTION of STATES ACTION



Confidence in Kamala Harris (GOP)





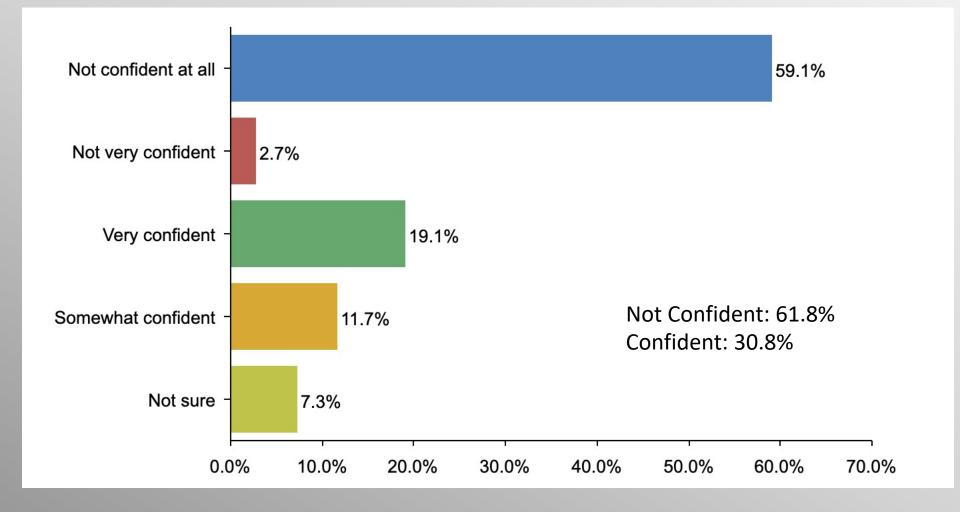


Confidence in Kamala Harris (No Party/Other)



Based on her performance as Vice President, how confident are you that Kamala Harris is ready to be President?

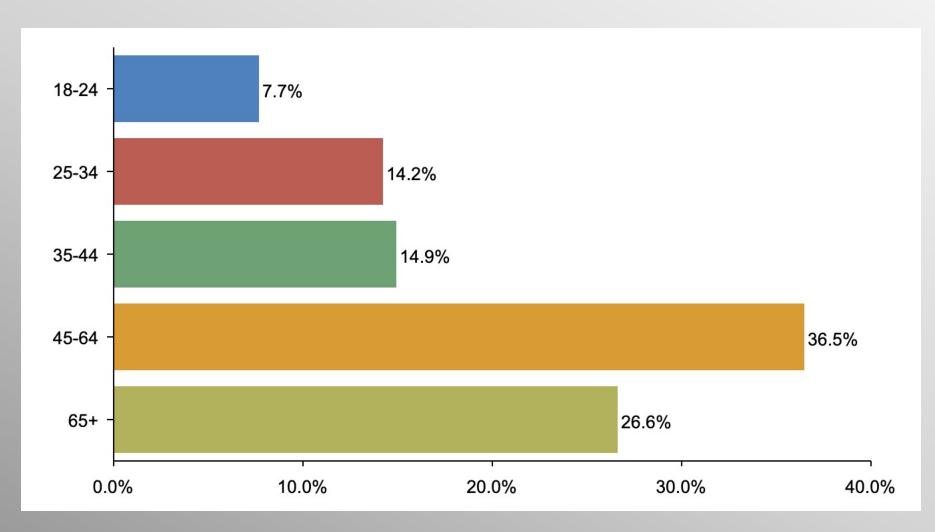
CONVENTION of STATES ACTION



Age Participation



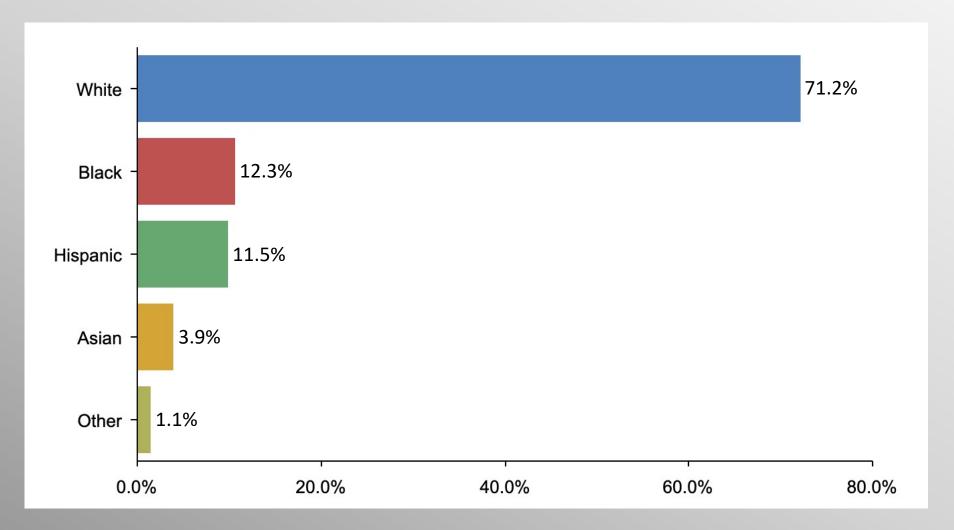




Ethnicity Participation



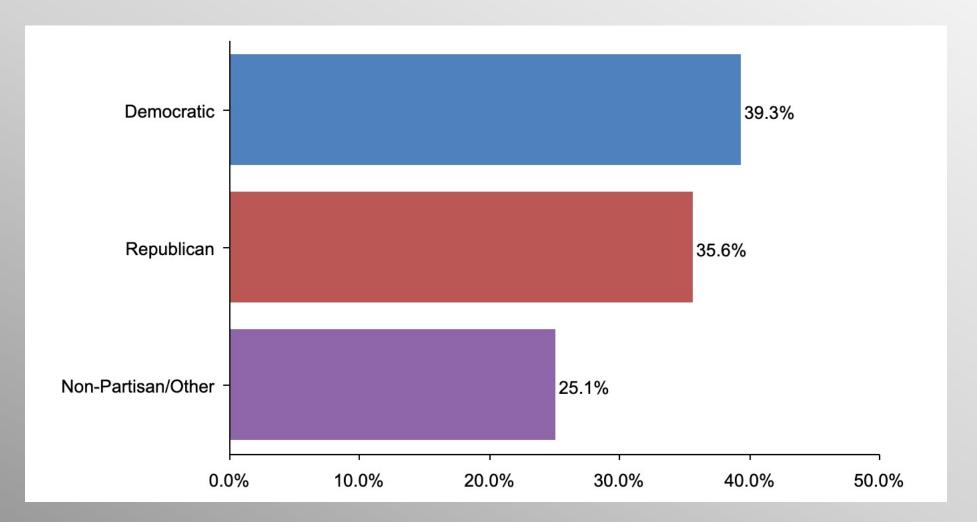




Party Participation



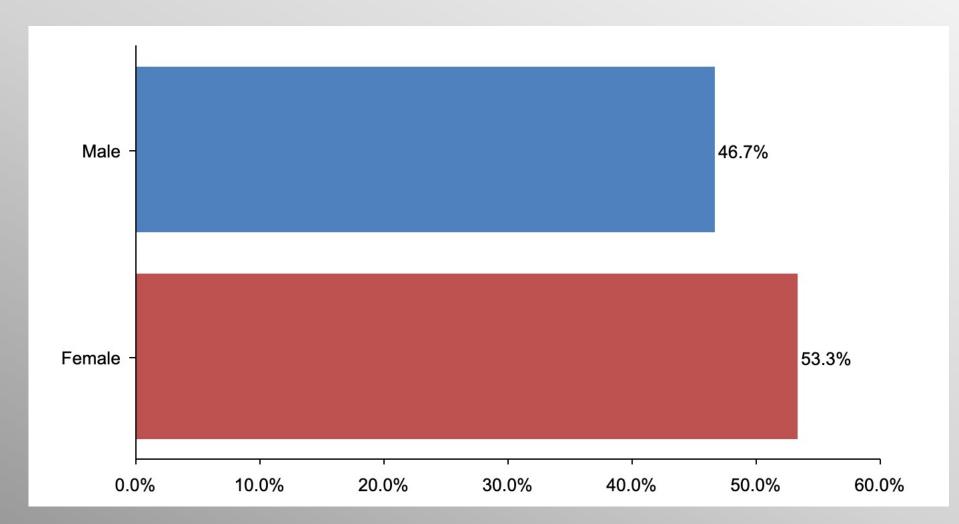




Gender Participation







KH Confidence Party

	Party			
	Democratic	Non Partisan/Othe r	Republican	
Very confident Column %	38.3%	19.1%	6.3%	
Somewhat confident Column %	14.0%	11.7%	2.5%	
Not very confident Column %	6.9%	2.7%	4.6%	
Not confident at all Column %	35.7%	59.1%	83.8%	
Not sure Column %	5.1%	7.3%	2.7%	

KH Confidence AgeGender

	Age Range			Gender			
	18-24	25-34	35-44	45-64	65+	Female	Male
Very confident Column %	26.5%	14.4%	25.4%	20.4%	25.8%	24.9%	19.0%
Somewhat confident Column %	10.2%	7.1%	8.3%	11.7%	8.8%	9.2%	9.7%
Not very confident Column %	0.0%	8.8%	1.4%	1.9%	10.0%	6.1%	3.7%
Not confident at all Column %	63.3%	61.1%	58.2%	61.4%	52.1%	55.2%	62.5%
Not sure Column %	0.0%	8.5%	6.7%	4.6%	3.3%	4.6%	5.1%

KH Confidence Ethnicity

	Ethnicity					
	Asian	Black	Hispanic	White	Other	
Very confident Column %	18.4%	49.1%	20.9%	18.8%	9.1%	
Somewhat confident Column %	5.4%	13.1%	12.7%	8.6%	12.0%	
Not very confident Column %	2.3%	6.0%	1.8%	5.6%	1.4%	
Not confident at all Column %	67.1%	24.0%	55.8%	63.4%	74.9%	
Not sure Column %	6.8%	7.8%	8.9%	3.6%	2.6%	