

The Lesson of Trafalgar:

Superior strategy, innovative tactics, and bold leadership can prevail even over larger numbers and greater resources.

Virginia Governor General Election Survey

August 2021

info@trf-grp.com thetrafalgargroup.org f The Trafalgar Group

VA Gov Gen Survey



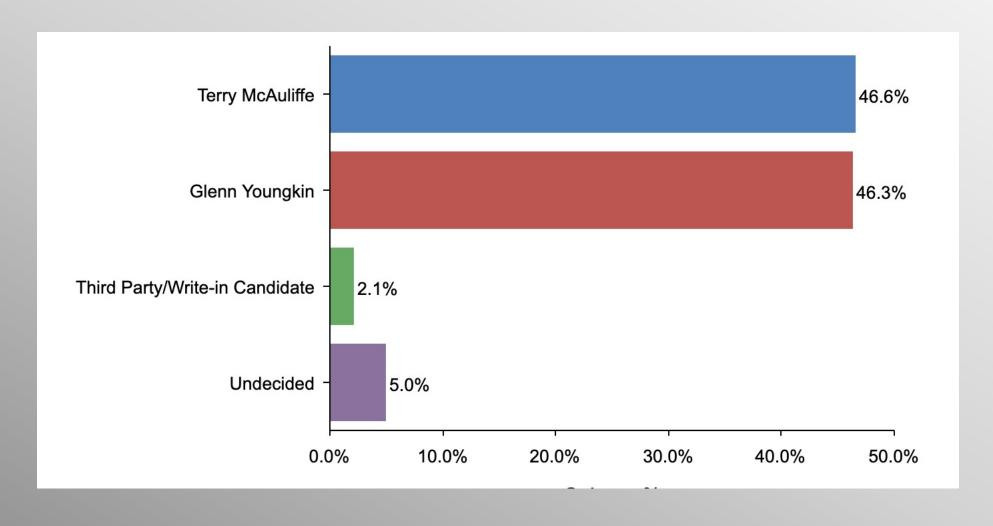
- Conducted 08/26/21 08/29/21
- 1074 Respondents
- Likely 2021 General Election Voters
- Response Rate: 1.43%
- Margin of Error: 2.99%
- Confidence: 95%
- Response Distribution: 50%
- Methodology: TheTrafalgarGroup.org/Polling-Methodology



Gov Ballot Test

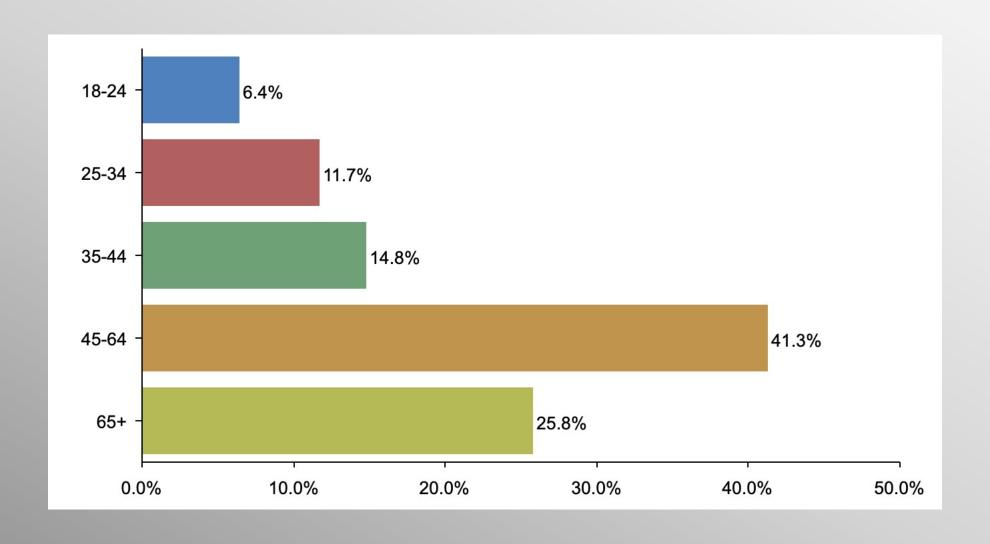


If the election for Governor were held tomorrow, who are you most likely to support?



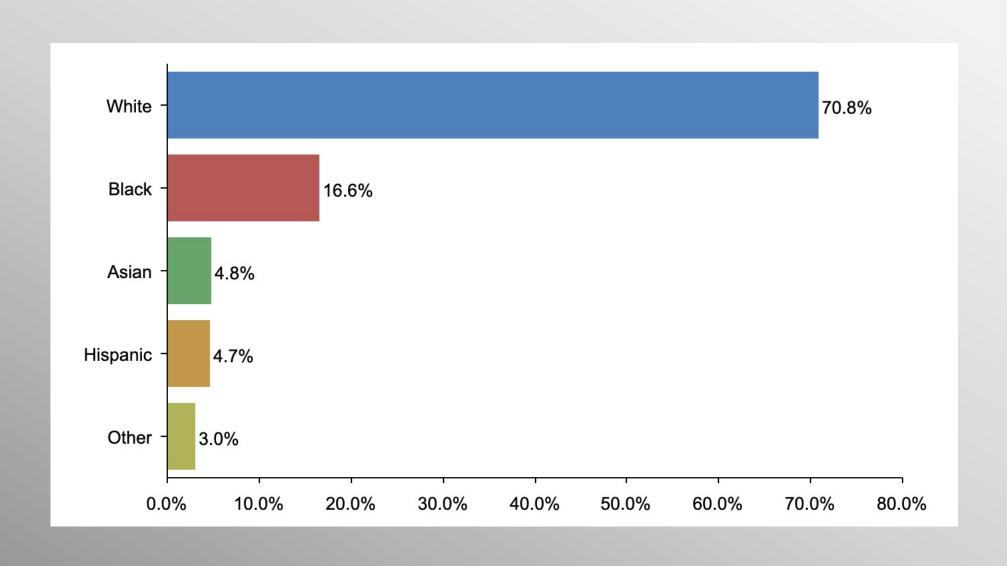
Age Participation





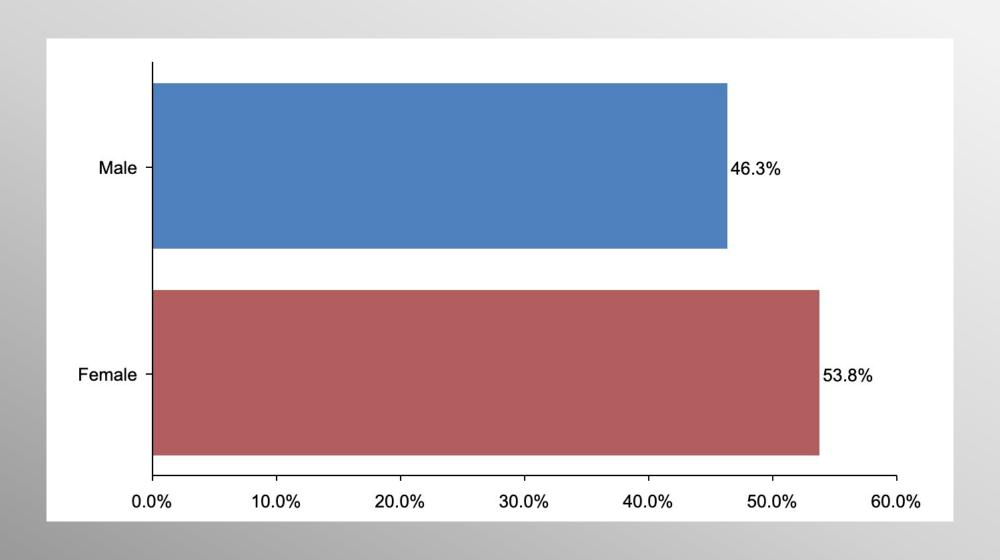
Ethnicity Participation





Gender Participation





Regional Participation



District 1: 10.2%

District 2: 8.1%

District 3: 7.9%

District 4: 9.2%

District 5: 9.3%

District 6: 8.7%

District 7: 10.6%

District 8: 8.9%

District 9: 7.7%

District 10: 10.5%

District 11: 8.9%